



WELCOME TO THE WORKER'S COMPENSATION BOARD OF INDIANA (IN WCB) EDI CLAIMS RELEASE 3.1 INFORMATION WEBINAR

> DATE: AUGUST 21, 2018 TIME: 2:30 PM EST, 1:30 PM CST – 4:30 EST, 3:30 PM CST

> > For Claim Administrators, Insurance Companies, Third Party Administrators, Self Insured Employers & EDI Service Providers.

Introduction of Presenters

Worker's Compensation Board of Indiana

Linda Hamilton | Chairman

David Babcock | Manager of Information Technology

Katia Brodskaya | Director of Compliance

Mary Taivalkoski | Executive Administrator

ISO Workers Compensation Standards division

Amy E. Cooper, WCP | Business Associate – Strategy & Operations

Robbie Tanner | wcCapture Product Manager

Nancy Johns | wcAnalyzer Product Manager

Natalie Tarazona, WCP | wcCapture/wcAnalyzer Assistant Product Manager

Linda Yon | wcCapture Assistant Product Manager

INDIANA EDI CLAIMS WEBSITE **OVERVIEW**





Welcome to the Worker's Compensation Board of Indiana (IN WCB) EDI Claims Release 3.1 Information Webinar During the Information Webinar

- All attendees' phones will be muted for the duration of the Session.
- Any questions during the Information Session, please send an email to <u>INWCBedi@iso.com</u> (Hereafter referred to as Indiana's EDI email).
 - The questions will be presented during or immediately following the session as time permits.
 - All questions and answers will be available online at <u>https://INWCBedi.info</u> (Hereafter referred to as Indiana's EDI website), shortly after the Information Session.
- This Information Session is being recorded and will be available online for future viewing at Indiana's EDI website by August 27th.

Overview of Electronic Data Interchange for Claims

(EDI Claims)

What is EDI?



Electronic Data Interchange (EDI) is the electronic exchange of data between *business* trading partners, in a standardized format.

Indiana is using the IAIABC National Standard, EDI Claims Release 3.1 to replace EDI Release 1 reporting. Implementation Considerations and Coordination Access IAIABC Claims Release 3.1 Implementation schedule at: <u>https://www.iaiabc.org/iaiabc/EDI_Claims.asp</u>

Find Information. Connect People.						
	Membership	Resources 🔹	EDI Standards 🔻	Ev	ents and Education	Connect
Select EDI Claims			EDI Claims			
from the EDI	EDI Claim	s Standar	EDI Medical			
Standards menu	IAIABC EDI Claims Standards are used report of injury and subsequent report the most current release and is mainta Release 3.1 is published on January 1 o		EDI Proof of Coverage	9	port workers' compensation first rrisdictions. EDI Claims Release 3. ised documentation for EDI Clain	
Standards mena			Electronic Medical Billing			
Claims Release	Claims State	e Implemer	Standard References			
3.1	Download the EDI Jurisdictional Profi EDI Standards.		Standards Development		bout implementations of all IAIABC	
Implementation	View the EDI Jurisdictional Summary Standards.		Licensing		ementation insight on all IAIABC EDI	
schedule	View the Claims Release 3.1 Implementation Schedule					

Indiana's EDI Initiative and **Timelines for EDI** Claims Release 3.1 Implementation

Indiana's Initiative and Timeline for EDI Claims Release 3.1 Implementation

The Worker's Compensation Board of Indiana (IN WCB) will be transitioning from electronic reporting of workers' compensation First Reports of Injury (FROI) via Release 1 (R1), to First Reports of Injury (FROI) and Subsequent Reports of Injury (SROI) in Release 3.1 (R3.1).

Release 3.1 electronic reporting will be required for all trading partners: insurers, self-insured employers, and claim administrators. Mandatory implementation is planned for January 1, 2019.

Indiana's Initiative and Timeline for EDI Claims Release 3.1 Implementation

Ensure the last reportable Release 1 data is sent to and received by Indiana on Thursday, December 27, 2018.

All Release 1 reports not received by Indiana on December 27, 2018 by 3:00 PM CT - 4:00 PM ET must be submitted electronically per the requirements on the R3.1 Event Table, effective January 1, 2019.

Electronic reporting via Release 3.1 for all Trading Partners will begin on Tuesday, January 1, 2019.

Indiana's Initiative and Timeline for EDI Claims Release 3.1 Implementation

Trading Partner Registration: Available starting on 7/24/2018 through 11/01/2018

Trading Partner/EDI Vendor Testing: Available starting on 8/24/2018 through 12/13/2018

Acceptance of Release 1: Ongoing through 12/27/2018

Mandatory Release 3.1 FROI SROI Reporting Begins: 1/1/2019

Indiana's Trading Partner Registration

Who is a Trading Partner?



A Trading Partner ______ is an entity that enters into an agreement with Indiana to exchange data electronically.

Who should complete a Trading Partner Profile?

- Claim Administrators, Insurers and Self-Insured Employers, and Third Party Administrators who will be submitting data directly.
- Any business who plans to use the Indiana ISO Jurisdiction Web Entry reporting system.
- Claim Administrators, Insurers and Self Insured Employers, and Third Party Administrators who will be using an EDI Service Provider or Vendor.
- Any business entity that plans to submit data on behalf of one or more Claim Administrators, Insurers and Self Insured Employers, for example a Third Party Administrator.

Trading Partner Profile (TPP) Registration Timelines

- Trading Partner Profile registration is now available
- Registration will be completed electronically through Indiana's EDI website by selecting Trading Partner Registration on the left side of the page

Trading Partner Profile

Trading Partner Registration

Registration Instructions

- All Trading Partners are encouraged to submit a TPP by 11/01/2018
- Even though you are a Release 1 registered Trading Partner, you must re-register for R3.1

Trading Partner Transition from Mandatory Reporting of EDI Claims Release 1 to Release 3.1

How does the transition work?

Report New Claims: Claims that are new and have never been reported in Release 1 (R1) to Indiana.

What EDI reports should be sent for New Claims?

FROI: For each new claim, review the FROI Event Table to determine which event would cause you to report the claim to Indiana.

SROI: Following the FROI report, review the SROI Event Table to determine what SROI reports can follow the FROI and should be reported to Indiana.

How does the transition work? Report Legacy Claims:

A Legacy Claim properly filed: is any claim previously required and properly reported in Release 1 for which a Jurisdiction Claim Number (JCN) has been assigned.

A Legacy Claim not properly filed: is any claim previously required and <u>not</u> properly reported in Release 1 and no Jurisdiction Claim Number (JCN) assigned.

What EDI reports should be sent for Legacy Claims?

Legacy Claims properly filed: A FROI UR (Update Report) is required prior to submitting any FROI or SROI in R3.1. The FROI UR is intended to match a claim previously reported in R1 and to set the picture for R3.1 reporting.

Following the FROI UR, a SROI UR or any applicable SROI per sequencing is allowed to be reported.

Please review the Event Table for details.

What EDI reports should be sent for Legacy Claims?

Legacy Claims not properly filed: If a FROI R1 MTC was required and was not properly filed with Indiana, a Legacy Claim would not have been created for which to match to a FROI UR, so the applicable FROI 00 (Original), 04 (Denial) or AU (Acquired/Unallocated) should be sent instead of a FROI UR.

Following the FROI 00, 04 or AU, a SROI UR is allowed <u>IF</u> the Date Claim Administrator Had Knowledge of the Injury (DN0041) is on or before the R1 cutoff date of 12-27-18. If the SROI UR is not reported, then any applicable SROI per the Event Table and Sequencing edits is allowed to be reported. Please review the Event Table for details.

Indiana expects the FROI and SROI UR report submissions to be completed by 3/1/19. If a claim re-opens after 3-1-19, then the same Report Trigger should be followed.

Trading Partner and **EDI Vendor** Testing

Trading Partner testing begins 8/24/2018 and will continue through 12/13/2018.

Trading Partner Profile registrations must be submitted and approved prior to testing.

Indiana will allow registrations through 11/01/2018.

Testing for Indiana will be handled by Indiana's EDI Claims vendor, ISO - Workers Compensation Standards division

All Trading Partners will be required to complete the published Indiana test plan to verify their ability to file electronically with Indiana prior to the EDI Claims Release 3.1 implementation date.

For Trading Partners who are currently or are planning to file EDI Claims Release 3.1 FROI/SROI reports through an EDI vendor, the vendor will be required to complete the test plan on behalf of all their clients. Once the vendor is approved for production, the Trading Partner will also be approved for production.

For Trading Partners who are planning to file EDI Claims Release 3.1 FROI/SROI reports without using an EDI Vendor, they will be required to complete the test plan on their own behalf.

Indiana ISO Jurisdiction Web Entry users are not required to test.

The 5 Test Stages of Testing

Stage 1: EDI Trading Partner Profile Electronic Registration

Stage 2: Pretest and Technical Capability Test

Stage 3: Business Content Test (FROI)

Stage 4: Business Content Test (SROI)

Stage 5: Indiana Test Completion (FROI and SROI)

The 5 Test Stages of Testing

Stage 1: EDI Trading Partner Profile Electronic Registration

Complete the electronic EDI Trading Partner Profile registration. Please note that the information on the registration is used for both testing and production reporting.

Stage 2: Pretest and Technical Capability Test

Complete the technical capability test to ensure that the file structure is valid per the IAIABC EDI Claims Release 3.1 standards. This portion ensures that the Header Record is populated with the correct Sender ID, the Receiver ID and other data validations.

The file structure/format for the test files must be correct.

Stage 3: Business Content Test (FROI)

The business content test for FROI requires at a minimum the FROI MTCs, **(00, 01, 02, 04, UR)** to be tested in accordance with the Indiana R3.1 Test Plan.

When considering the FROI reports that will be tested, it is recommended that a <u>review</u> of Stage 4 SROI testing be performed at the same time to determine if additional FROI test reports are needed to establish claims in order to successfully complete the SROI testing.

Stage 3: Business Content Test (FROI)

Upon completion of Batch 1 and 2 of FROIs, the Trading Partner and/or their EDI Vendor should request testing review and approval of the minimum transactions listed from Indiana, by submitting the **Indiana EDI Testing Feedback Request List R3.1** to Indiana's EDI email.

Indiana will then notify the Trading Partner by email if the Trading Partner has passed the FROI tests and is approved to proceed with SROI testing.

Stage 4: Business Content Test (SROI)

The business content test for SROI requires at a minimum the SROI MTCs (02 04 CA CB CD EP ER FN IP NT PD PY RB SX UI UR)

to be tested in accordance with the Indiana R3.1 Test Plan. Because the SROI testing builds on the accepted FROIs, ensure that there is an adequate number of FROIs reported in Stage 3 to meet the SROI testing needs in Stage 4. For SROI reporting, special attention should be made for sequencing.

Upon completion of SROI minimum test transactions, the Trading Partner and/or their EDI Vendor must request testing review and approval from Indiana by submitting the **Indiana EDI Testing Feedback Request List R3.1** to Indiana's EDI email.

Stage 5: Business Content Test (SROI)

After completing Stages 1 through 4, and being approved for Production, Stage 5 will complete the final steps will be completed to setup for Production Status for FROI and SROI reporting effective January 1, 2019.

Test/Production Indicator:

The Test/Production Indicator on the Header Record will change from T (Test) to P (Production) to indicate that the records contained in the file are production data.

Trading Partner Profiles must be kept up-to-date.



Home

What's New

Worker's Compensation Board of Indiana

https://INWCBedi.info

EDI Resources
Contact us for help
EDI Requirements
Implementation Guide
Implementation Info
Training Information
FAQ
Web Links
EDI Vendors

About ISO

Trading Partner Profile

Trading Partner Registration

Registration Instructions

Welcome to Indiana Worker's Compensation Board (IN WCB) EDI Website

IN WCB previously used the IAIABC EDI Claims Release 1 standards for reporting of First Reports of Injury (FROI). IN WCB First Reports of Injury (FROI) EDI Claims Release 1 is replaced with the implementation of IAIABC EDI Claims Release 3.1.

IN WCB IAIABC EDI Claims Release 3.1 reporting includes the mandatory reporting for both First Reports of Injury (FROI) and Subsequent Reports of Injury (SROI) effective January 1, 2019.

Questions regarding IN WCB specific requirements for IAIABC EDI Claims Release 3.1 reporting should be sent to <u>INWCBEDI@iso.com</u>

- 1. To report electronically with IN WCB, complete a Trading Partner Profile Registration. Click on the link location in the navigation bar on the left.
- 2. To receive important announcements via email, join IN WCB's EDI Mailing List. Please send an email to <u>INWCBEDI@iso.com</u> to be added to the list. Note: Contacts indicated on the Trading Partner Registration are automatically added.
- 3. Please check the 'What's New' section of this website located on the navigation bar on the top for 'News & Updates'.

For more information about EDI standards nationally:

International Association of Industrial Accident Boards and Commissions (IAIABC) Phone: +1 (608) 841-2017 www.iaiabc.org

Indiana EDI Claims Website Overview

Where can I find the information that I need to assist with the EDI reporting to Indiana?

Help with __ EDI?

FAQs? -

EDI Resources
Contact us for help
EDI Requirements
Implementation Guide
Implementation Info
Training Information
FAQ
Web Links
EDI Vendors

Requirements?

Other Support Information?

Web Links?



Worker's Compensation Board of Indiana

What's New About ISO Home **EDI Resources** Contact us for help **EDI Requirements Implementation Guide** Implementation Info **Training Information** FAQ Web Links **EDI Vendors**

Trading Partner Profile

EDI Claims Release 3.1 Requirements

Version 1.0 - Revision Date: 6/20/2018

Download the Requirements by clicking on the links below.

The Requirements are housed in three tables:

<u> Event Table</u>

This table relates EDI information to the circumstances under which they are initiated as well as the timeframes for sending the information.

Element Requirements

This table lists the individual data element requirements

<u> Edit Matrix</u>

This table provides information on the edits that will apply to each data element and the edits that will be applied based on the population of the data element.

For EDI Claims Release 1.0 Requirements, please visit the Worker's Compensation Board of Indiana page: <u>https://www.in.gov/wcb/2370.htm</u>



Worker's Compensation Board of Indiana

Home What's New About ISO

EDI Resources	
Contact us for help	
EDI Requirements	
Implementation Guide	
Implementation Info	
Training Information	
FAQ	
Web Links	
EDI Vendors	
Trading Partner Profile	
Trading Partner Registration	

EDI Implementation Guide

Version 1.0 - Revision Date: 6/20/2018

Download the Guide by clicking on the link below.

• 🛃 EDI Implementation Guide

Registration Instructions



Worker's Compensation Board of Indiana

What's New About ISO Home **EDI Resources** Implementation Information Contact us for help IN WCB Master Sender ID - FROI/SROI **EDI Requirements** Please click on the following link for information on the Master Sender ID. • **IN WCB Master Sender ID.pdf Implementation Guide** Implementation Info Implementation Schedule Please click on the following link for the IN WCB Transition from IAIABC EDI Claims Release 1 **Training Information** to Claims Release 3.1 Timeline Summary. FAQ AIABC-INWCB-ISO Transition Timelines-R1 to R3.1.pdf Web Links **EDI Vendors Trading Partner Profile**

Trading Partner Registration

Registration Instructions

INDIANA WORKER'S COMPENSATION BOARD (IN WCB)



Master FEIN and Postal Code for EDI Reporting

Master FEIN: 356000158 Master Postal Code: 462042753

For the FROI (148) and SROI (A49) Header (HD1) Record:

- Trading Partners should populate the Sender ID-DN0098 with the Trading Partner's FEIN and Postal Code established per the Trading Partner Registration.
- Trading Partners should populate the Receiver ID-DN0099 with IN WCB'S Master FEIN: 356000158 and Master Postal Code: 462042753.

For the Acknowledgment (AKC) Header (HD1) Record:

- IN WCB will populate Sender ID-DN0098 with IN WCB'S Master FEIN: 356000158 and Master Postal Code: 462042753
- IN WCB will populate Receiver ID-DN0099 with the Trading Partner's FEIN and Postal Code established per the Trading Partner Registration.



Home

Worker's Compensation Board of Indiana

EDI Resources

Contact us for help

EDI Requirements

Implementation Guide

Implementation Info

What's New About ISO

News and Updates

DATE POSTED
8/6/2018
7/24/2018
6/21/2018
4/11/2018

Training Information

FAQ

Web Links

EDI Vendors

Trading Partner Profile

Trading Partner Registration

Registration Instructions



Worker's Compensation Board of Indiana

What's New Home

About ISO

EDI Resources

Contact us for help

EDI Requirements

Implementation Guide

Implementation Info

Training Information

FAQ

Web Links

EDI Vendors

Trading Partner Profile

Trading Partner Registration

Registration Instructions

About ISO

Indiana Worker's Compensation Board (IN WCB) has selected ISO's Workers Compensation Solutions division to help implement our FROI and SROI EDI Reporting. In addition to managing the technical aspects of data submittal, ISO will be your main contact for implementation, technical requirements, and any questions you may have.

Since 1971, ISO has been a leading source of information about property/casualty insurance risk. For a broad spectrum of commercial and personal lines of insurance, ISO provides: statistical, actuarial, underwriting, and claims information and analytics; compliance and fraud identification tools; policy language; information about specific locations; and technical services. ISO serves insurers, reinsurers, agents and brokers, insurance regulators, risk managers, and other participants in the property/casualty insurance marketplace. ISO is a Verisk Analytics business.

INDIANA'S EDI CLAIMS RELEASE 3.1 REQUIREMENTS OVERVIEW

EDI Claim Requirements Overview

Trading Partners should have an understanding of:

- What data format should be used?
- What EDI reports should be filed and when?
- What data is needed on the EDI reports?
- What edits will be applied to the EDI data?
- How Indiana communicates the status of EDI reports?
- What are the options for EDI submissions?

What data format should be used?

Indiana currently requires First Reports of Injury (FROI) in the IAIABC EDI Claims Release 1 standard.

They will transition EDI reporting for FROIs, and will add Subsequent Reports of Injury (SROIs) using the IAIABC EDI Claims Release 3.1 standard.

Indiana Event Table:

- Comprised of:
 - Indiana Event Table Change Log
 - Form to MTC Crosswalk
 - FROI Event Table
 - SROI Event Table
 - SROI Periodic Event Table
- Defines the circumstances under which the claim information must be sent
- Sets the timeframes for sending the information
- Based on legislative mandates

Form to MTC Crosswalk

Indiana sample of Form to MTC Crosswalk illustrates

- the MTC EDI equivalent of previously filed forms
- if the MTC will be accepted electronically –

	First Report of Injury (FROI - 148 & R21) and Subsequent Report of Injury (SROI A49 & R22) Refer to Systems Rules - Transmissions									
Report Type	Paper Equivalent Form(s)	Comments	MTC	MTC Description	MTC Definition	Will this repor be accepted electronically? (Yes/No)				
FROI	Form 34401		00	Original	The original/initial first report transmitted between partners, including the re-transmission of a first report that was rejected due to a critical error.	Yes				
FROI	N/A		01	Cancel Entire Claim	The original first report was sent in error.	Yes				
FROI	Form 34401 & 53914		04	Denial	The entire claim is being denied. E.g: Concurrently reporting a new claim while denying it in its entirety.	Yes				
FROI			CO	Correction	Corrected data element values are transmitted in response to an acknowledgment containing non-critical errors.	No				
FROI		Must file initial FROI 00. If extension is needed, it is to be requested via a SROI UI after FROI 00 accepted.	UI	Under Investigation	A determination has not yet been made as to whether this is a compensable claim. This MTC may be sent as the First Report.	No				

Event Table: FROI Tab Example of First Report of Injury Reporting Requirements Maintenance Type Code (MTC) 00 - Original

FROI Event Table:

Indiana requires the submission of a *FROI 00 Original* Effective 1/1/2019

12									International Internation						
	Report Type	Mai	ntenance	уре	[Event Rule			Repr		oort Trigger	When i	Statute		
		Cor-	Descrip	otion 🚽	Criteri	From	Thru		Criteria	•	Trigger Value	Value 🚽	Due Ty	From	4
	FROI	00	Origir	nal		1-1-19		1	new injuries, medi lost time. Not notifi only.		If Medical Care is beyond First Aid. Initial Treatment Codes 2-5. The FROI is due no later than seven days after Date Claim Administrator Had Knowledge of the Injury (DN0041), or fourteen days after the Date Employer Had Knowledge of the Injury (DN0040), whichever is later.	from C OR 7 days from D,	С		*Indiana Code 22- 3-4-13
H															

FROI Event Table:

FROI 00 Report Trigger Value indicates that a report should be sent for any claim where Medical Care is beyond First Aid. Initial Treatment Codes 2-5.

Report Type	Maintenance Type	l	Event Rule		Rep	ort Trigger	When is the Re		rt Due?	Statute
Ţ Co	or Description	Criteri-	From	Thru 🔻	Criteria 🗸	Trigger Value	Va. te 🚽	Due Ty	From	•
FROI	00 Original	2	1-1-19		and lost time. Not notification only.	If Medical Care is beyond First Aid. Initial Treatment Codes 2-5. The FROI is due no later than seven days after Date Claim Administrator Had Knowledge of the Injury (DN0041), or fourteen days after the Date Employer Had Knowledge of the Injury (DN0040) whichever is later.	from C OR 7 days from D,	С		*Indiana Code 22- 3-4-13

FROI Event Table:

The FROI is due no later than seven days after Date Claim Administrator Had Knowledge of the Injury (DN0041), or fourteen days after the Date Employer Had Knowledge of the Injury (DN0040), whichever is later.

Report Type Maintenance Typ		Event Rule		Re	port Trigger	When i	is the Repor	t Due?	Statute
Cor- Descriptio	▼ Criteri-	From	Thru 🔻	Criteria	Trigger Value	Value 💡	Due Ty	From	*
FROI 00 Original	2	1-1-19		A - All new injuries, medical only and lost time. Not notification only.	If Medical Care is beyond First Aid. Initial Treatment Codes 2-5. The FROI is due no later than seven days after Date Claim Administrator Had Knowledge of the Injury (DN0041), or fourteen days after the Date Employer Had Knowledge of the Injury (DN0040), whichever is later.	from C OR 7 days from D,			*Indiana Code 22- 3-4-13

FROI & SROI 02 Events

Trigger Criteria Codes were added to clarify 02 Change reporting <u>timelines</u>:

Timeline is described. 02 change is due when data described on their Element Requirement table changes <u>up to the last accepted</u> <u>FN (Final). No 02 should be sent after an accepted FN.</u>

Repor Type	l Mai	ntenance Type	E	Event Rule		Report Trigger					
	Cot-	Description	Criteri-	From	Thru 🔻	Criteria	Trigger Value 👻				
FROI	02	Change	2	1-1-19		R = 02 Change timeline: FROI 02 is due when a <i>reportable</i> <i>change</i> * occurs on the Claim Administrator's database until Report <i>Trigger Value</i> is reached	B = 0 days after last accepted FN. Aka: No 02 after the FN				

FROI 04 Event Indiana requires a FROI 04 to be reported when

 a <u>new claim</u> is denied in its entirety (W1). No previous 00 or AU

Report Type	Mai	ntenance Type	I	Event Rule		Re	port Trigger
	Cot'-	Description 💂	Criteri-	From	Thru 🚽	Criteria	Trigger Value
FROI	04	Denial	2	1-1-19		W1 - Claim initially denied in its entirety.	The FROI 04 Denial is due no later than seven days after Date Claim Administrator Had Knowledge of the Injury (DN0041), or fourteen days after the Date Employer Had Knowledge of the Injury (DN0040), whichever is later, if no FROI 00 was previously reported.
							19

FROI UR Event for Legacy Claims

Amy has previously covered what Indiana considers a legacy claim, and the reporting of a FROI or SROI UR. The details she covered can be found here in the Event Table.

ł	Report Type	Maintenance Lype Event Rule		Re	Report Trigger	When	is the Repo	ort Due?			
	-	Cot- ▼	Description 🚽	Criteri	From	Thru	Criteria	Trigger Value	Value	Due Ty	From 🚽
	FROI	UR	Update Report	2	1-1-19			A Legacy claim is any claim previously reported in R1 for which a Jurisdiction Claim Number (JCN) has been assigned. The FROI UR is required prior to submitting any SROI in R3.1 for ONLY Open or Re-opened Legacy claims. The FROI UR is intended to match a claim previously reported and to set the picture for R3.1 reporting. If a FROI R1 MTC was required and was not properly filed with INWCB, a Legacy Claim would not have been created for which to match to a FROI UR. If a FROI R1 MTC was required and was not properly filed with INWCB, then the applicable FROI 00, 04 or AU should be sent instead of a FROI UR. Note: IN WCB expects the FROI UR report submissions to be completed by 3 1-19 for these claims. If a claim re-opens after 3-1-19, then the same Report Trigger shown above should be followed.		N/A	H-Immediate 1-1-19

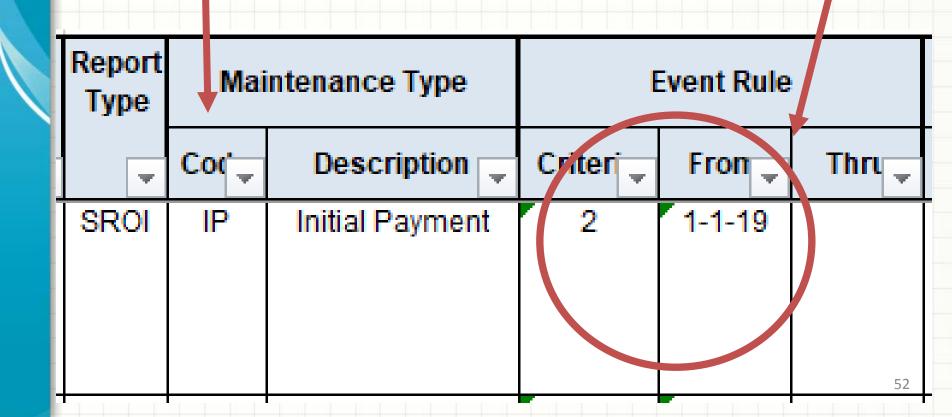
Event Table – SROI Tab

Example of a Subsequent Report of Injury

Reporting Requirements

MTC IP – Initial Payment

SROI Event Table: Indiana requires the submission of a *SROI IP Initial Payment* Effective 01/01/2019



SROI Event Table:

SROI IP Initial Payment Report Trigger Value indicates that a report should be sent if an Initial payment of indemnity benefits has been made.

The report is due within 14 calendar days from the Initial Date Disability Began, but no later than 29 days from the Initial Date Disability Began.

	↓ Whe	n is the Rej	port Due?	
Criteria	Trigger Value 👻	Valuc	Due Ty 🚽	From 📮
M = MTC Defined	Initial payment of indemnity benefits has been made. IP due within 14 days of the Initial Date of Disability, but no later than 29 days from the Initial Date of Disability.	14 days	С	B-Date of Disability or MTC UI must be filed.

SROI FN Final - Report Trigger Value indicates that an FN report should be sent when the claim is closed, and no further indemnity or medical payments are anticipated. Indiana is also expecting an amended SROI FN (Final) after an initial SROI FN filing, to update any additional indemnity or medical payments on the Closed claim.

The initial FN is due 14 calendar days after claim closure, and a subsequent FN is due upon any addition payment on a closed claim.

	Report Trigger							
Criteria	Trigger Value	Valu	Due Ty 🚽	From 🖵				
M = MTC Defined	Claim closed, no further indemnity or medical	14 days	С	J-Report				
	payments anticipated			Trigger				
J = Jurisdiction Defined	Indiana is expecting an amended SROI FN	NA	NA	Н-				
	(Final) after an initial SROI FN filing to update			Immediate				
	any additional indemnity or medical payments							
	on the Closed claim.			54				
1		1		54				

Indiana has recently changed their Trigger Value and Report Due 'From' Date for both the first and second SROI UI-Under Investigation (used to request an extension to determine compensability), and we wanted to bring this to your attention. The next version of Indiana's tables will be published soon and these changes will be included.

	Report Type	Mai	ntenance Type	E	vent Rule			Report Trigger	Whe	n is the Rej	port Due?
X	-	Co(🖵	Description 💂	Criteri 🚽	Fron 👻	Thru	Criteria 🚽	Trigger Value	Valu	Due Ty 🚽	From 🚽
	SROI	UI	Under Investigation	2	1-1-19		1st request for an extension to determine if a claim is compensable	UI-1: The Claim Administrator may have up to 60 days from the Date Employer Had Knowledge of the Injury (DN0040) to make a compensability decision (No initial payment or equivalent and no denial has been filed), IF a UI is filed within the first 30 days to request an extension. The Claim Administrator has up to 30 days after the Date Employer Had Knowledge of the Injury (DN0040) to request a 30 day extension. The UI can be used to request a 30 day extension.	30	С	C = From Employer Knowledge of Injury
	SROI	UI	Under Investigation	2	1-1-19		2nd accepted request for an extension to determine if a claim is compensable	UI-2: If no compensability determination can be made within the first 60 days from the Date Employer Had Knowledge of the Injury (DN0040), a 2nd UI request should be triggered by the end of the 30 day extension, and a Petition form as set out in IC 22-3-3-7(b)(1-4), must also be sent to the Board. A TR will be received for the 2nd UI; however, this does <u>not</u> imply that IN will <u>not</u> grant an extension. IN will manually review the 2nd UI extension request and Petition form. Please be advised that Indiana may grant the extension for less time than was requested. The TR will not stop any additional filings on this claim.	60	С	C = From Employer Knowledge of Injury

SROI Periodic Event Table

Indiana does not require/accept any Periodic MTCs

The Element Requirement Table indicates the data that is needed on the EDI reports.

It defines each Data Element requirement for each transaction (FROI or SROI) at the Maintenance Type Code (MTC) level.

- The Element Requirement Table contains 9 worksheets:
 - Indiana Change Log
 - **FROI Element Requirements**
 - FROI 02 Exceptions
 - FROI Conditions
 - SROI Element Requirements
 - SROI 02 Exceptions
 - SROI Conditions
 - Event Benefit Segment Requirements
 - Event Benefit Conditions

Each MTC and Data Element has a <u>Requirement Code</u> assigned. Requirement Codes express Indiana's requirement severity by data element and report type (FROI or SROI MTCs).

Legend for Requirement Code (Description) = resulting Application A	Acknowledgment Code
Requirement Code	Result of Failed Element Requirement Edit
F (Fatal)	TR (Transaction Rejected)
M (Mandatory)	TR (Transaction Rejected)
MC (Mandatory/Conditional)	TR (Transaction Rejected)
E (Expected)	TE (Transaction Accepted with Errors)
EC (Expected/Conditional)	TE (Transaction Accepted with Errors)
AA (If Applicable/Available Transaction Accepted)	TA (Transaction Accepted)
AE (If Applicable/Available Transaction Accepted with Errors)	TE (Transaction Accepted with Errors)
AR (If Applicable/Available Transaction Rejected)	TR (Transaction Rejected)
NA (Not Applicable)	TA (No error messages may be applied)
X (Exclude)	TA (No error messages may be applied)
For Benefit Segment Data Element Requirement Table	
R (Restricted)	TR (Transaction Rejected)
RC (Restricted/Conditional)	TR (Transaction Rejected)

FROI Element Requirement Table (ERT):

Each MTC and Data Element has a Requirement Code assigned. This example shows F: Fatal and M: Mandatory on specific MTCs. Both will cause the transactions to be rejected if the data elements are missing or invalid.

	DN#	DATA ELEMENT NAME	FORMAT	ſ		00	01			2			04	AQ	AU	UR - Update Report
H									Repo	ortab	le Ch	ange	•			
				Migration Consideration	Match Data			02 Requirement Code	A (Add)	U (Update)	D (Delete)	R (Remove)				
	-	· · · · · · · · · · · · · · · · · · ·	-	-	-	-	-	-	-	-	-	-	-	-	-	-
		Transaction Set ID	3 A/N	NI		F	F	F	В	В	В	В	F	F	F	F
4	0002	Maintenance Type Code	2 A/N	NI	Υ	F	F	F	В	В	В	В	F	F	F	F
		Maintenance Type Code Date	DATE	NI	Y	F	F	F	В	В	В	В	F	F	F	F
4	0004	Jurisdiction Code	2 A/N	NI		F	F	F	В	В	В	В	F	F	F	F
4	0005	Jurisdiction Claim Number	25 A/N	NI	Y	mc	m	m	В	N	В	В	mc	NA	NA	NA
1	0006	Insurer FEIN	9 A/N	NI	Y	m	m	m	N	K	В	N	m	m	m	m
	0012	Claim Administrator City	15 A/N	NI		М	М	MC	N	Y	В	N	M	M	M	M
	0013	Claim Administrator State Code	2 A/N	NI		M	M	MC	Ν	Y	В	Ν	M	M	M	M
	0014	Claim Administrator Postal Code (Mailing)	9 A/N	NI		M	М	MC	N	K	В	N	M	M	M	M
	0015	Claim Administrator Claim Number (Key Match)	25 A/N	NI	Υ	F	F	F	В	K	В	В	F	F	F	60 F
	0016	Employer FEIN	9 A/N	NI		М	NA	MC	K	K	В	Ν	MC	М	M	М

FROI ERT: This example shows Requirement Code 'AR' (If Applicable/Available Transaction Rejected) for several data elements for MTC AQ (Acquired Unallocated) and UR (Update Report).

If data is sent for a DN defined as 'AR' and it fails edits, the acknowledgment will include an error and the report will be rejected

	DN#	DATA ELEMENT NAME	FORMAT	ſ		00	01			2			04	AQ	AU	UR - Update Report
									Repo	ortab	le Ch	ange	•			
				Migration Consideration	Match Data			02 Requirement Code	A (Add)	U (Update)	D (Delete)	R (Remove)				
	-	▼	-	-	-	-	-	-	•	-	-	-	-	-	-	-
	0015	Claim Administrator Claim Number (Key Match)	25 A/N	NI	Y	F	F	F	В	K	В	В	F	F	F	F
		Employer FEIN	9 A/N	NI		M	NA	MC	K	K	В	N.	MC	M	M	M
		Employer Physical City	15 A/N	NI		M	NA	MC	N	Y	В	N	M	AR	М	AR
	_	Employer Physical State Code	2 A/N	NI		M	NA	MC	N	Y	В	N	M	AR	M	AR
	_	Employer Physical Postal Code	9 A/N	NI		M	NA	MC	N	ĸ	В	N	M	AR	M	AR
	_	Industry Code (NAICS) - IN requires 5 digit, accepts 6	6 A/N	NI		М	NA	MC	N	Y	В	N	M	AR	М	AR
		Insured Location Identifier	15 A/N	NI		AR	NA	MC	Y	Y	В	Y	AR	AR	AR	AR
	_	Policy Number Identifier	18 A/N	NI		MC	NA	MC	Y	Y	В	N	MC	AR	MC	AR
i.	_	Policy Effective Date	DATE	NI		MC	NA	MC	Y	Y	В	N	MC	AR	MC	AR
	_	Policy Expiration Date	DATE	NI		MC	NA	MC	Y	Y	В	N	MC	AR	MC	6 <u>∦</u> R
	0031	Date of Injury	DATE	NI	Y	m	m	m	В	ĸ	В	В	m	m	m	m

What data is needed on the EDI reports? Element Requirement Table:

This example shows several DN's with a Requirement Code NA (Not Applicable) for MTC 01 'Cancel Entire Claim'. If the data is sent for a DN defined as NA, no error will be returned if the data is invalid.

DN#	DATA ELEMENT NAME	FORMAT	r		00	01			2			04	AQ	AU	UR - Update Report
								Repo	ortab	le Ch	ange	e			
			Migration Consideration	Match Data			02 Requirement Code	A (Add)	U (Update)	D (Delete)	R (Remove)				-
	▼	-	-	-	-	-	-	-	-	-	-	-	-	-	-
	Claim Administrator Claim Number (Key Match)	25 A/N	NI	Υ	F	F	F	В	ĸ	В	В	F	F	F	F
	Employer FEIN	9 A/N	NI		M	NA	MC	K	K	В	N	MC	M	M	M
	Employer Physical City	15 A/N	NI		M	NA	MC	N	Y	В	N	M	AR	M	AR
	Employer Physical State Code	2 A/N	NI		M	NA	MC	N	Y	В	N	M	AR	M	AR
	Employer Physical Postal Code	9 A/N	NI		M	NA	MC	N	ĸ	В	N	M	AR	M	AR
	Industry Code (NAICS) - IN requires 5 digit, accepts 6	6 A/N	NI		М	NA	MC	N	Y	В	N	M	AR	М	AR
	Insured Location Identifier	15 A/N	NI		AR	NA	MC	Y	Y	В	Y	AR	AR	AR	AR
	Policy Number Identifier	18 A/N	NI		MC	NA	MC	Y	Y	В	N	MC	AR	MC	AR
	Policy Effective Date	DATE	NI		MC	NA	MC	Y	Y	В	N	MC	AR	MC	AR
	Policy Expiration Date	DATE	NI		MC	NA	MC	Y	Y	В	N	MC	AR	MC	6 2 R
0031	Date of Injury	DATE	NI	Y	m	m	m	в	ĸ	В	В	m	m	m	m

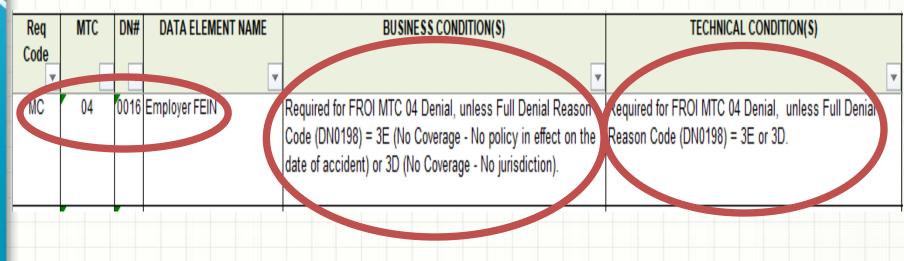
What data is needed on the EDI reports? Element Requirement – Conditions:

Certain data elements have *Conditions* that make them mandatory if the condition exists. These are indicated with the *MC* requirement code such as DN0016 Employer FEIN for MTC 04 Denial.

DN#	DATA ELEMENT NAME	FORMAT	ſ		00	01			2			04	AQ	AU	UR - Update Report
								Repo	ortab	le Ch	ange	•			
			Migration Consideration	Match Data			02 Requirement Code	A (Add)	U (Update)	D (Delete)	R (Remove)				-
-	· · · · · · · · · · · · · · · · · · ·	-	-	-	-	-	-	-	-	-	-	-	-	-	-
0015	Claim Administrator Claim Number (Key Match)	25 A/N	NI	Y	F	F	F	В	K	В	В	F	F	F	F
	Employer FEIN	9 A/N	NI		M	NA	MC	K	K	В	N	MC	M	M	M
	Employer Physical City	15 A/N	NI		M	NA	MC	N	Y	В	N	М	AR	M	AR
0022	Employer Physical State Code	2 A/N	NI		M	NA	MC	N	Y	В	N	M	AR	M	AR
	Employer Physical Postal Code	9 A/N	NI		M	NA	MC	N	ĸ	В	N	M	AR	M	AR
	Industry Code (NAICS) - IN requires 5 digit, accepts 6	6 A/N	NI		М	NA	MC	N	Y	В	N	M	AR	М	AR
	Insured Location Identifier	15 A/N	NI		AR	NA	MC	Y	Y	В	Y	AR	AR	AR	AR
-	Policy Number Identifier	18 A/N	NI		MC	NA	MC	Y	Y	В	Ν	MC	AR	MC	AR
_	Policy Effective Date	DATE	NI		MC	NA	MC	Y	Y	В	Ν	MC	AR	MC	AR
	Policy Expiration Date	DATE	NI		MC	NA	MC	Y	Y	В	Ν	MC	AR	MC	6 % R
0031	Date of Injury	DATE	NI	Y	m	m	m	В	ĸ	В	В	m	m	m	m

Conditions are defined on a separate table:

- Conditional Requirement Code
- Data Element
- Business Condition(s)
 Technical Condition(s)



What data is needed on the EDI reports? Element Requirement – 02 Changes:

Claim Administrators must identify the applicable Change Reason Code (Add, Update, Delete or Remove), in the Change variable segment, and they must identify the Change Data Element/Segment Number of the data that is changing.

If the data that is changing is IN a variable segment, you will send the Variable Segment Counter data number (DN). These are the "Number Of" Data elements.

If the data that is changing is NOT in a variable segment, you will send the DN data number for the data element that is changing.

On FROL SROL Both	REC	DN#	DATA ELEMENT NAME	F(ORMAT	-		00	01			2			04	AQ	AU	UR - Update Report
											Repo	ortabl	e Ch	ange)			
						Migration Consideration	Match Data		_	02 Requirement Code	Rebortaple Chaud U (Update) D (Delete) R (Remove)							
-		-	· · · · · · · · · · · · · · · · · · ·		Ψ.	•	•	-		-		Ψ.	-	-		-		Ψ.
С	hange	Data E	lements															
Both	R21	0412	Change Data Element/Segment Number		4 A/N	NI		Х	Х	М	В	В	В	В	Х	Х	Х	X
Both	R21	0413	Change Reason Code		1 A/N	NI		Х	Х	М	В	В	В	В	Х	Х	Х	⁶⁵ X

What data is needed on the EDI reports? Element Requirement – 02 Changes:

Here is an example of a completed SROI Changed Data variable segment with 6 changes noted. Five (5) of the data elements are being added and one (1) is being Updated. The Update is to the "Benefits" segment, so the DN number sent in the Change segment is for the Number of Benefits (DN0288).

	Change Data Elements		6 occurrences
0412	Change Data Element/Segment Number	0201	Anticipated Wage Loss Indicator
0413	Change Reason Code	А	Add
0412	Change Data Element/Segment Number	0068	Initial Return to Work Date
0413	Change Reason Code	А	Add
0412	Change Data Element/Segment Number	0403	Initial RTW Type Code
0413	Change Reason Code	A	Add
0412	Change Data Element/Segment Number	0404	Initial RTW Physical Restrictions Indicator
0413	Change Reason Code	А	Add
0412	Change Data Element/Segment Number	0405	Initial RTW With Same Employer
0413	Change Reason Code	A	Add
0412	Change Data Element/Segment Number	0288	Number of Benefits
0413	Change Reason Code	U	Update 00

What data is needed on the EDI reports? Element Requirement – 02 Changes:

A jurisdiction must identify if they want or do not want an 02 Change sent for each applicable Change Reason Code - Add, Update, Delete or Remove, for every data element on both the FROI and SROI. The way they express those requirements is by using Reportable Change Codes, to identify when to send an MTC 02 Change, and on what transaction, FROI or SROI.

On																			
FRDI, SRDI, Both	REC	DN#	DATA ELEMENT NAME	FOF	RMAT			00	01		02 Reportable Chang				04	AQ	AU	UR - Update Report	
											Repo	ortab	le Ch	ang	•				
						Migration Consideration	Match Data			02 Requirement Code	A (Add)	U (Update)	D (Delete)	R (Remove)					
-	-		T		-	-	-	-	-	-	-	-	-	-	-	-	-	-	
Both	148	0044	Employee First Name	15	i A/N	NI	Y	m	m	m	N	K	В	Ν	m	m	m	m	
FROI	148		Employee Mailing City	15	6 A/N	NI		M	NA	MC	Y	Y	В	Ν	М	AR	Μ	AR	
FROI	148	_	Employee Mailing State Code		A/N	NI		M	NA	MC	Y	Y	В	Ν	М	AR	М	AR	
FROI	148		Employee Mailing Postal Code		A/N	NI		М	NA	MC	Y	Y	В	Ν	М	AR	Μ	AR	ļ
Both	148	_	Employee Date of Birth	+	ATE	NI	Y	m	m	m	Ν	K	В	N	m	AR	m	AR	
FROI	148	_	Employee Gender Code	+	A/N	NI		М	NA	MC	Y	Y	В	Ν	М	AR	М	AR	
Both	148	_	Employee Marital Status Code		A/N	NI		NA	NA	NA	Ν	N	В	Ν	NA	NA	NA	NA	
Both	148	_	Employee Number of Dependents	+	2 N	NI		AR	NA	MC	J	J	В	N	AR	AR	AR	AR	
Both	148	-	Initial Date Disability Began	+	ATE	NI		AR	NA	MC	J	J	В	J	AR	AR	AR	AR	
Both	148		Employee Date of Death		ATE	NI		MC	NA	MC	J	J	В	J	MC	AR	MC	6 ÅR	
Both	148	0058	Employment Status Code	2	A/N	NI		AR	NA	MC	K	K	В	Ν	AR	AR	AR	AR	ļ

REPORTABLE CHANGE CODES are as follows, some of which may not be utilized on the Indiana tables :

Reportable Change Codes: Used in MTC 02 Reportable Change columns labeled A (Add), U, (Update), R (Remove) and D (Delete) Note: See IAIABC Release 3.1 Guide 02 Change Processing Rules in Section 4 for the full definitions.

	B: Restricted - IAIABC Defined No Change Allowed									
	N: No Change Allowed - Will Reject if Present									
l	H: No Change Required - Will Not Reject if Present									
	K: Required Change on FROI									
	KG: Required Change on FROI with Exception									
	Y: Required Change on FROI or on SROI not both									
	YG: Required Change on FROI or on SROI not both with Exception									
	Required Change on Either FROI or SROI not both – Claim Administrator Determines									
	IG: Required Change on Either FROI or SROI not both with Exception - Claim A	dministrator Determines								
	J: Required Change by Transaction Type - Change on SROI if Accepted otherv	vise Change on FROI								
	JG: Required Change by Transaction Type with Exception - Change on SROI if A	ccepted otherwise Change on FROI								
	Note: For Y, YG, J, JG, K and KG: Refer to the first column 'On FROI, SROI or Both	I' of the FROI Element Requirements								
	and SROI Element Requirement Table for the indication of location of DN's. If va	ue is not = Both then there is an								
	indication of FROI (only on FROI) and SROI (only on SROI).		68							

02 Exceptions

Exceptions are described in the *FROI* or *SROI 02 Exceptions* tab for all reportable change codes ending with "G". Examples from Indiana's completed SROI 02 Exceptions Tab are below:

 O2 MTC
 SROI DATA ELEMENT

 Note: For MTC 02: If there is a Reportable Change Code of KG, JG, IG, YG on the Element Requirement Table then there is an entry here that indicates when a MTC 02 should be triggered. This table does not communicate the edits. The edits are provided on the Edit Matrix Population Restrictions table.

Req Code	Change Reason	DN#	DATA ELEMENT NAME	EXCEPTIONS	IAIABC NOTE
	Code 💌	Ţ	V	_	•
YG				reported on the IP (Initial Payment), EP (Employer Paid), or AP (Acquired Payment). This will be indicated as an A (Add) in the Change Variable Segment for the Benefit Segment because a new Benefit Segment occurrence was added. A new DN0085 Benefit Type Code was added and the DN0089 Benefit Period Through Date of the new DN0085 Benefit Type Code was prior to the DN0088 Benefit Period Start Date of the Initial Payment (IP, EP or AP).	Limitations in <i>02 Change</i> <i>Processing Rules</i> in Section 4 of Claims Release 3.1 implementation guide
YG	U	0218	Payment Amount	the last reported payment.	refer to Code Usage Limitations in <i>02 Change</i> <i>Processing Rules</i> in Section 4 of Claims Release 3.1 implementation guide
YG	A	0225	Recovery Amount	Only Recovery Codes (DN0226) 830 (Overpayment Recovery) or 880 (Voided Indemnity Benefit Check Recovery) are allowed to be Added with SROI MTC 02 to support the reason for a Benefit Type Code (DN0085) to be Deleted	

What data is needed on the EDI reports? **Element Requirement – 02 Change Conditions:** The 02 Requirement Code column will indicate if a DN is F (Fatal) or M (Mandatory) and also reflects a highlighted

MC to indicate that a condition applies.

	DN#	DATA ELEMENT NAME	FORMAT	ſ		00	01			2			04	AQ	AU	UR - Update Report	
١.									Rep	ortab	le Ch	ange	9				
				Migration Consideration	Match Data			02 Requirement Code	A (Add)	U (Update)	D (Delete)	R (Remove)					
	-	· · · · · · · · · · · · · · · · · · ·	-	Ŧ	-	-	-	-	-	-	-	-	-	-	-	-	
I.	0031	Date of Injury	DATE	NI	Y	m	m	m	В	ĸ	В	В	m	m	m	m	
	0032	Time of Injury	HHMM	NI		AR	NA	MC	Y	Y	В	Ν	AR	AR	AR	AR	L
I.	0033	Accident Site Postal Code	9 A/N	NI		М	NA	MC	Y	Y	В	N	М	AR	М	AR	Ļ
	0035	Nature of Injury Code	2 A/N	NI	Y	m	NA	m	N	Y	В	N	m	AR	m	AR	Ļ
	0037	Cause of Injury Code	2 A/N	NI	Y	m	NA	m	Ν	Y	В	N	m	AR	m	AR	Ļ
	_	Initial Treatment Code	2 A/N	NI		М	NA	MC	Y	Y	В	N	М	AR	М	AR	Ļ
-	0040	Date Employer Had Knowledge of the Injury	DATE	NI		М	NA	MC	Y	Y	В	Ν	M	AR	M	AR	ł
	0041	Date Claim Administrator Had Knowledge of Injury	DATE	NI		М	NA	MC	Y	Y	В	N	М	AR	М	AR	Ļ
	0044	Employee First Name	15 A/N	NI	Υ	m	m	m	N	K	В	N	m	m	m	m	

02 Conditions

A light blue MC (Mandatory Conditional) requirement code is pre-populated in the *02* Requirement Code column to support the *02 Change Process*.

The example below illustrates an "02" in the MTC column to distinguish this condition is for the 02 MTC only.

When a (any) data element number is indicated in the *Change Data Element/Segment Number* (DN0412), it becomes mandatory unless it is being removed with *Change Reason Code* (DN0413) is R – Remove.

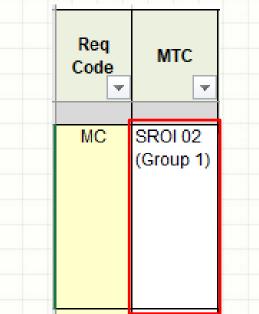
		FRC	DI DATA ELEMENT	
Req Code	МТС	DN#	DATA ELEMENT NAME	BUSINESS CONDITION(S)
MC	02		• • • •	mandatory when DN0412 <i>Change Data</i> <i>Element/Segment Number</i> = DN# in column B and DN0413 <i>Change Reason Code</i> = A (added) or U (Updated). NOT R (removed)
				71

02 Conditions

As previously mentioned, when the MC is shaded in a light yellow, this is an indication that Indiana has changed the shading from blue to yellow for the MC, and has added a condition to the Conditions tab for MTC 02.

Indiana has grouped several DN's together for the purposes of editing the 02 Changes. These grouped data elements are expected to all be present on the 02 transaction if one of them is being changed.

The MTC column distinguishes this condition is for the 02 MTC only, and where applicable, also indicates the Group number.



02 Conditions

The example illustrates "SROI 02 Group 1" for the Initial RTW Date and the other 3 related data elements, Initial RTW Type Code, Initial RTW Physical Restrictions Indicator, and the Initial RTW With Same Employer Indicator (if applicable).

Req Code	MTC	DN#	DATA ELEMENT NAME	BUSINESS CONDITION(S)	TECHNICAL CONDITION(S)
	NEW Grou	iping E	dits for MTC 02		
MC	SROI 02 (Group 1)	0403	Initial RTW Type Code	Data grouping MTC 02 Change relationship edits needed: All DN's must be present on the MTC 02 transaction for Add or Update to 0068 (Initial RTW Date), 0403 (Initial RTW Type Code), 0404 (Initial RTW Physical Restrictions Indicator) and 0405 (Initial RTW With Same Employer Indicator).	(DN0413) = A (Add) or = U (Update) then DN0403 (Initial RTW Type Code) is required to be present on the MTC 02 transaction whenever Change Data Element/Segment Number (DN0412) = 0068 (Initial RTW Date) or = 0404 (Initial RTW Physical Restrictions Indicator) or = 0405 (Initial RTW With Same Employer Indicator).
	SROI 02 (Group 1)	0068	Initial RTW Date	All DN's must be present on the MTC 02 transaction for Add or Update to 0068 (Initial RTW Date), 0403 (Initial RTW Type Code), 0404 (Initial RTW Physical Restrictions Indicator) and 0405 (Initial RTW With Same Employer Indicator).	If SROI MTC (DN0002) = 02 and Change Reason Code (DN0413) = A (Add) or = U (Update) then 0068 (Initial RTW Date) is required to be present on the MTC 02 transaction whenever Change Data Element/Segment Number (DN0412) = 0403 (Initial RTW Type Code) or = 0404 (Initial RTW Physical Restrictions Indicator) or = 0405 (Initial RTW With Same Employer Indicator).
	SROI 02 (Group 1)	0404	Initial RTW Physical Restrictions Indicator	Data grouping MTC 02 Change relationship edits needed: All DN's must be present on the MTC 02 transaction for Add or Update to 0068 (Initial RTW Date), 0403 (Initial RTW Type Code), 0404 (Initial RTW Physical Restrictions Indicator) and 0405 (Initial RTW With Same Employer Indicator).	If SROI MTC (DN0002) = 02 and Change Reason Code (DN0413) = A (Add) or = U (Update) then 0404 (Initial RTW Physical Restrictions Indicator) is required to be present on the MTC 02 transaction whenever Change Data Element/Segment Number (DN0412) = 0403 (Initial RTW Type Code) or = 0068 (Initial RTW Date) or = 0405 (Initial RTW With Same Employer Indicator).
	SROI 02 (Group 1)	0405	Initial RTW With Same Employer Indicator	Data grouping MTC 02 Change relationship edits needed: All DN's must be present on the MTC 02 transaction for Add or Update to 0068 (Initial RTW Date), 0403 (Initial RTW Type Code), 0404 (Initial RTW Physical Restrictions Indicator) and 0405 (Initial RTW With Same Employer Indicator).	If SROI MTC (DN0002) = 02 and Change Reason Code (DN0413) = A (Add) or = U (Update) then 0405 (Initial RTW With Same Employer Indicator) is required to be present on the MTC 02 transaction whenever Change Data Element/Segment Number (DN0412) = 0403 (Initial RTW Type Code = A-Actual) or = 0404 (Initial RTW Physical Restrictions Indicator) or = 0068 (Initial RTW Date).

What edits will be applied to the EDI data?

The Indiana Edit Matrix defines the edits that will be applied to the EDI data. It conveys each specific edit that will be applied to each data element and provides the standard error messages associated with these edits.

Tables Located in the Edit Matrix

- Indiana Edit Matrix Change Log: summary of all changes to Edit Matrix from one version to another
- DN-Error Message: "standard" editing developed for Release
 3.1 data elements and Indiana specific edits
- Value Table: expresses acceptable code values
- Valid Value Detail Page 1 and 2: two tables showing another version of the value table containing the code values, definitions what Indiana accepts
- Match Data: describes the data elements used to determine if the report will create a new claim or find an existing claim
- Population Restrictions: contains any restrictions applied to the data element(s)
- Indiana Accident Site County List: provides Indiana's Accident Site County Names used for edit on DN0118 Accident Site County/Parish for error 111 (Must be valid content)
- Sequencing Table: contains MTC types with the order/sequence that they can be sent

DN Error Message Table Data Element Numbers and Names are listed down the left columns.

			<u> </u>																<u> </u>
DN	IAIABC Data Element Name																		
000	0 Entire Batch																		
000	1 Transaction Set ID																		
000	2 Maintenance Type Code																		
	3 Maintenance Type Code Date																		
000	4 Jurisdiction Code																		
000	5 Jurisdiction Claim Number																		
000	6 Insurer FEIN												_		Date				
000	7 Insurer Name				e 0-7			-					Begar	ath	Code D				
F = Esse Y = Yes be base N = No applied For Per For Dat elemen	ion will apply edits?: Initial data element; must be edited for successful transaction processing. Indicates that all edits marked for the data element will be applied; some may d on conditions defined in the Element Requirement Table. Indicates that none of the standard edits marked for the data elements will be Reconstruction. Elements that have certain 'population values' allowed for specific data s, a "P" is indicated in the 'Population Restrictions Indicator' column and the mediate-comment economication economication is detailed in the Population Restrictions.	Jurisdiction will apply edits?	Population Restrictions Indicator	Mandatory field not present	Number of Days Worked must b	Days must be 0-6	All digits must be 0-9	Must be a valid date (CCYYMMDD)	Must be A-Z, 0-9, or spaces	Must be a valid time	Must be <= Date of Injury	Must be >= Date of Injury	Must be >= Initial Date Disability Began	Must be <= Employee Date of Death	Must be <= Maintenance Type	Must be >= Start Date	No match on database	All digits cannot be the same	Must be <= current date
IAIABC	Data Element Name			001	018	019	028	029	030	031	033	034	035	036	037	038	039	040	041
Entire		Y																	
	ttion Set ID	F	-	F												$\mid = \mid$	\vdash	\vdash	$\left - \right $
	nance Type Code nance Type Code Date	F	Р	F				1				-					<u> </u> !	76	$\left \right $
luriso		F	р	F				L				L							

DN Error Message Table Error Message Numbers and associated descriptions are listed across the top of the table.

Edit Matrix Population Legend:																			Γ
F = Edit applies to the data elements deemed essential for a transmission/transaction to	0																		
be processed. L = *Not grayed out: Edit applies to the data elements based on the																			
requirements indicated on the Element Requirement Table.																			
*Grayed out: The standard edit will not be applied by the jurisdiction.																			
Relayed Requirement Editor																			
Relaxed Requirement Edits: L = Claim: requirement is limited to "conditional" on new claims reported in R3																			
environment because the data may not (and may never be) available on legacy claims.																			
001 Mandatory field not present																			
														ţ					
018 Number of Days Worked must be 0-7				5								gan	_	e Date					
		H		be 0-			(aa					γ Be	eath	Code					
019 Days must be 0-6			_ ۲	must								>= Initial Date Disability Began	Must be <= Employee Date of Death	Type			e		
	dits		eser	n pa				spaces		λī	≩	Disa	Date	Ce T			same	8	
028 All digits must be 0-9	Jurisdiction will apply edits?		Mandatory field not present	orked		6-		or sp	e	Date of Injury	Date of Injury	Date	yee [Maintenance	ate	ase	digits cannot be the	current date	
029 Must be a valid date (CCYYMMDD)			ŭ p	Days W	9-0	be 0		6-	a valid time	te oi	te oi	tial [plo	ainte	Start Date	atat	ot be	rren	
			v fiel	Day	be (ust	-	N, O	valic			1		Ĕ	= Sta	p u o	anne		
030 Must be A-Z, 0-9, or spaces	ti ti		ator	er of	Days must be 0-6	digits must be 0-9		Must be A-Z, 0-9, or		=> e0	0e >=)e <	0e <=	i i i	match on database	its c	=> ac	
	r isdi		andi	Number	u s h	l dig		nst b	Must be	Must be	Must be	Must be	ust t	Must be	Must be		dig	Must be	
031 Must be a valid time	<u></u>					All	20								-	ž	¥		
	Ηy		001	018	019	028	29	030	031	033	034	035	036	037	038	039	040	041	ľ
033 Must be <= Date of Injury	F	_	F																F
	F	_															77		L
034 Must be >= Date of Injury		_	F				L				L					├──	$\left - \right $	L	┞
I UTISPICTION LODE					1	1		1	1			1	1	1		1	1 /	1 7	1

DN Error Message Table

When there is a Y in the "Jurisdiction will apply edits?" column, this indicates that the specific edits will be applied to the data element.

Edit Matrix Population Legend:																				
F = Edit applies to the data elements deemed essential for a trans	mission/	transact	ion to																	1
be processed.																				1
L = *Not grayed out: Edit applies to the data elements based on the	e																			1
requirements indicated on the Element Requirement Table.																				1
*Grayed out: The standard edit will not be applied by the juri	sdiction.			.	.		.													1
Relaxed Requirement Edits: L = Claim: requirement is limited to "conditional" on new claims re environment because the data may not (and may never be) availa	_																			
V = Event: requirement is limited to "conditional" on claims where	1 -																			1
"initiated" or "reinstated" in R3 because the data may not have be																				1
time payments were started in the R1 environment.	ŝ		5		5			a						_		Date				1
NI = No migration impact.	Ē		et		pe			₽						gan	_	Õ				1
Jurisdiction will apply edits?: F = Essential data element; must be edited for successful transacti Y = Yes - indicates that all edits marked for the data element will I be based on conditions defined in the Element Requirement Table. N = No - indicates that none of the standard edits marked for the o applied. For Population Restrictions: For Data Elements that have certain 'population values' allowed for elements, a "P" is indicated in the 'Population Restrictions Indicated	Relaxed requiremen	Jurisdiction will apply edits?	Population Restrictions Indicator	Mandatory field not present	Number of Days Worked must	Days must be 0-6	All digits must be 0-9	Must be a valid date (CCYYMMDD)	Must be a valid date (CCYYMMDD)	Must be A-Z, 0-9, or spaces	Must be a valid time	Must be <= Date of Injury	Must be >= Date of Injury	Must be >= Initial Date Disability Began	Must be <= Employee Date of Death	Must be <= Maintenance Type Code	Must be >= Start Date	No match on database	ll digits cannot be the same	Must be <= current date
INTERIA data and the second terms of the second s				8	618	019	88	53	_ <u>≥</u> 029	_	≥ 031				≥ 036		-		₹ 040	
Entire Batch	N	Y		L				L		030	031	033	034	035	030	037	038	039	040	041
Transaction Set ID	N	N		-					t							<u> </u>	<u> </u>		├──┤	
Maintenance Type Code	+ +	Y	Р						┼──							<u> </u>	<u> </u>		70	
Maintenance Type Code Date	NI	Ţ	<u> </u>				L	<u> </u>	$\frac{1}{1}$				L		<u> </u>	├──	<u> </u>	┝─┤	78	L
Jurisdiction Code	NI		P	L					┟┶╴				-		<u> </u>	<u> </u>	 	$\left \right $		<u> </u>

DN Error Message Table

N in the "Jurisdiction will apply edits?" column: This indicates that the edits will not be applied to the data element at all.

An L for a data element means the corresponding "Logical" edit will be applied. If an L is grayed out, this means the edit will not be applied to the specific data element.

All other non-grayed L's for that data element will be applied

 Edit Matrix Population Legend: F = Edit applies to the data elements deemed essential for a trans be processed. L = *Not grayed out: Edit applies to the data elements based on t requirements indicated on the Element Requirement Table. *Grayed out: The standard edit will not be applied by the jur Relaxed Requirement Edits: L = Claim: requirement is limited to "conditional" on new claims r environment because the data may not (and may never be) availa V = Event: requirement is limited to "conditional" on claims where "initiated" or "reinstated" in R3 because the data may not have be time payments were started in the R1 environment. NI = No migration impact. Jurisdiction will apply edits?: F = Essential data element; must be edited for successful transact Y = Yes - indicates that all edits marked for the data element will be based on conditions defined in the Element Requirement Table N = No - indicates that none of the standard edits marked for the applied. For Population Restrictions: For Data Elements that have certain 'population values' alwared for 	equirement edits (err msg 001 and	Jurisdiction will apply edits?	Population Restrictions Indicator	1 Mandatory field not present	8 Number of Days Worked must be 0-7	9 Days must be 0-6	8 All digits must be 0-9	9 Must be a valid date (CCYYMMDD)	te a valid date (CCYYMMDD)	be A.C. 0-9, or spaces	be a valid time	be <= Date of Injury	be >= Date of Injury	be >= Initial Date Disability Began	be <= Employee Date of Death	be <= Maintenance Type Code Date	be >= Start Date	match on database	digits cannot be the same	be <= current date	
For Data Elements that have certain 'population values' allowed f elements, a "P" is indicated in the 'Population Restrictions Indica				8	018	019	83	83	Mus	Must be.	Must be	Must be	Must	Must be	Must be	Must be	Must be	No ma	All dig	Must b	
IAIABC Data Element Name	1.1	Y		L				L	029	-		033			-	-					0
Entire Batch	NI	N		L				L													
Transaction Set ID	NI	Y	Р	L					t												
Maintenance Type Code		-	-				L		┣								\vdash	ļ!	79		L
Maintenance Type Code Date	NI	Y	P	L					L				L				<u> </u>			L	L
Jurisdiction Code		i		i —			i —		t	1	1	1	1	1		1	1	1 '	1 1	1 1	1

Valid Value Table

Reflects the FROI and SROI data elements that are captured and if the data element is captured, which codes are valid for each data element.

Example: DN0002 Maintenance Type Codes (MTCs) is captured as indicated by a 'Y' in the Capture column. DN0073 Claim Status Code is not captured as indicated by 'N' in the 'Capture' column.

Section 1 - Code values that are 'Not Statutorily Valid' (Code values that are grayed out):

The jurisdiction should communicate in this section the code values that are not statutorily valid in the jurisdiction. A 'N' in the capture column indicates that the data element is not captured in the jurisdiction. A 'Y' in the capture column indicates that the data element is captured in the jurisdiction. A code value that has been grayed out indicates that the code is 'Not Statutorily Valid' in the jurisdiction. Jurisdictions may return Error Message-'042-Not Statutorily Valid' on grayed out values. The code values that are not grayed out are the code values that are statutorily valid and will be processed in the jurisdiction. See Section 2 (below) for Statutorily valid codes that are valid but will not be processed by jurisdiction.

	DN	Element Name			cep	tab	le Co	de V	alue	List	- gray	ed o	ut in	dicat	es tha	at a v	value	is 'N	ot St	atut	orily \	/alid'											
			Ĺ																														
	0002	Maintenance Type Code (for FROI)		′)	01	02	04	CO	AQ	AU	UI	URI	Jpdat	e Re	port	UR	Upon	Requ	lest													
	0002	Maintenance Type Code (for SROI)		') J	2	04	AB	AC	AP	CA	СВ	CD	CO	EP	ER	FN	IP	NT	PD	PY	PX	RB	SX	SU	UI	VE	AN	BM	BW	MN	QT	SA	
	0002	Maintenance Type Code (for SROI)		UF	R Up	odate	e Re	oort	URI	Jpon	Requ	iest																					
	0039	Initial Treatment Code		<u> </u>)	1	2	3	4	5																							
	0053	Employee Gender Code		′ F		М	U																										
Ĩ.	0054	Employee Marital Status Code	N	ll	J	М	S	Κ																									
	0058	Employment Status Code		′ C	;	9	8	А	В	1	2	3	6	4	5	7	(see	hiera	archic	al or	der in	dictio	nary)										
	0063	Wage Period Code (FROI)		′ 0	1	02	04	06	07																								
	0063	Wage Period Code (SROI)		′ 0	1	04																											
	0069	Pre-Existing Disability Code	N	Y	/	Ν	U																										
	0073	Claim Status Code				С	R	Х																									
	0074	Claim Type Code					N	В	L	W	Ρ																						

Valid Value Detail Page 1 & 2

Summary of all codes and descriptions. Greyed codes are not accepted by Indiana.

	MAINTENANCE TYPE C	ODE (MTC's) (DN0002)
		EPOR	T:
00	Original	AQ	Acquired Claim
01	Cancel	CO	Correction
02	Change	UI	Under Investigation
04	Denial	UR	Upon Request (Grandfathered)
AU	Acquired/Unallocated	UR	Update Report
	SUBSTOUEN	T REF	PORT:
02	Change	PX	Partial Suspension
0.	Denial	RB	Reinstatement of Benefit
AB	Add Concurrent Benefit Type	RE	Reduced Earnings
AC	Acquisition/Indemnity Ceased	SU	Sync Up
AP	Acquired/Payment	SX	Full Suspension
CA	Change in Benefit Amount	UI	Under Investigation
CB	Change in Benefit Type	UR	Upon Request (Grandfathered)
CD	Compensable Death - No Known Dependents/Payees	UR	Update Report
CO	Correction	VE	Volunteer
EP	Employer Paid	AN	Annual
ER	Employer Reinstatement	BM	Bi-Monthly
FN	Final	BW	Bi-Weekly
IP	Initial Payment	MN	Monthly
NT	Narrative	QT	Quarterly
PD	Partial Denial	SA	Sub-Annual
PY	Payment Report		

To match incoming reports to reports in Indiana's database for processing, Indiana identifies their primary "match" data element values indicated by 'P' for Primary.

GROUPING	DN	DATA ELEMENT NAME	(New Claims	5	Existing Claims	Acquired Claims (MTC AQ/AU)	Legacy Claims (MTC UR Update Report) for Existing Claims
Claim	0004	Jurisdiction Code						
	0005	Jurisdiction Claim Number				P		Р
	0015	Claim Administrator Claim Number		S		S		
Claimant		Employee ID						
-		§ Employee SSN – Preferred (DN0042) (1)		Р		S		Р
-		§ Employee Green Card (DN0153)						
-		§ Employee Employment Visa (DN0152)						
		§ Employee ID Assigned by Jurisdiction (DN0154) (2)		Р		S		
		§ Employee Passport Number (DN0156)						
	0206	Employee Security ID						
	0031	Date of Injury		Р		S	Р	Р
	0043	Employee Last Name		Р		S	Р	Р
	0044	Employee First Name		Р		S	P	P
	0052	Employee Date of Birth		Р		S		
Claim	0187	Claim Administrator FEIN						
Administrator	0014	Claim Administrator Postal Code						
Employer	0016	Employer FEIN						
-	0329	Employer UI Number						
-	0230	Employer ID Assigned by Jurisdiction						
Insurer	0006	Insurer FEIN		Р		S		S
Transaction	0295	Maintenance Type Correction Code						
-	0296	Maintenance Type Correction Code Date						
-	0002	Maintenance Type Code				Р	Р	Р
	0003	Maintenance Type Code Date				Р	Р	Р

Indiana's Secondary Match Data Elements are indicated by 'S' Secondary as shown. In the case of 'Existing Claims' JCN, MTC and MTC Date are used as Primary and the other DN's indicated with

'S' are used as Secondary.

GROUPING	DN	DATA ELEMENT NAME	New Claims	Existing Claims	Acquired Claims (MTC AQ/AU)	Legacy Claims (MTC UR Update Report) for Existing Claims
Claim	0004	Jurisdiction Code				
	0005	Jurisdiction Claim Number		P		Р
	0015	Claim Administrator Claim Number	S			
Claimant		Employee ID				
		§ Employee SSN – Preferred (DN0042) (1)	Р	S		Р
		§ Employee Green Card (DN0153)				
-		§ Employee Employment Visa (DN0152)				
		§ Employee ID Assigned by Jurisdiction (DN0154) (2)	Р	S		
		§ Employee Passport Number (DN0156)				
-	0206	Employee Security ID				
-	0031	Date of Injury	P	S	P	P
	0043	Employee Last Name	Р	S	P	Р
	0044	Employee First Name	Р	S	Р	Р
	0052	Employee Date of Birth	Р	S		
Claim	0187	Claim Administrator FEIN				
Administrator	0014	Claim Administrator Postal Code				
Employer	0016	Employer FEIN				
-	0329	Employer UI Number				
	0230	Employer ID Assigned by Jurisdiction				
Insurer	0006	Insurer FEIN	P	S		S
Transaction	0295	Maintenance Type Correction Code				
-	0296	Maintenance Type Correction Code Date				
-	0002	Maintenance Type Code		P	P	Р
	0003	Maintenance Type Code Date		Р	P	P

Indiana also has a column on their Match Data Table to communicate the Primary and Secondary Match data that is used to match to Acquired Claims and Legacy Claims (claims accepted in Release 1).

GROUPING	DN	DATA ELEMENT NAME	New Claims	Existing Claims	Acquired Claims (MTC AQ/AU)	Legacy Claims (MTC UR Update Report) for Existing Claims
Claim	0004	Jurisdiction Code				
-	0005	Jurisdiction Claim Number		Р		Р
	0015	Claim Administrator Claim Number	S	S		
Claimant		Employee ID				
		§ Employee SSN – Preferred (DN0042) (1)	Р	S		P
		§ Employee Green Card (DN0153)				
		§ Employee Employment Visa (DN0152)				
		§ Employee ID Assigned by Jurisdiction (DN0154) (2)	P	S		
_		§ Employee Passport Number (DN0156)				
_	0206	Employee Security ID				
	0031	Date of Injury	Р	S	P	P
	0043	Employee Last Name	Р	S	P	P
	0044	Employee First Name	Р	S	Р	Р
	0052	Employee Date of Birth	Р	S		
Claim	0187	Claim Administrator FEIN				
Administrator	0014	Claim Administrator Postal Code				
Employer	0016	Employer FEIN				
-	0329	Employer UI Number				
	0230	Employer ID Assigned by Jurisdiction				
Insurer	0006	Insurer FEIN	Р	S		S
Transaction	0295	Maintenance Type Correction Code				
	0296	Maintenance Type Correction Code Date				
	0002	Maintenance Type Code		Р	P	P
	0003	Maintenance Type Code Date		Р	Р	Р

Additional Confirmation: When a match is found on the primary or secondary "match" data elements, these data elements can be used as 'additional' confirmation if the claim is a duplicate, for situations where there may be multiple accidents for the same Date of Injury.

Additional Match Data Confirmation: When a match is found on the primary or secondary "match" data elements per the table above, the following data elements can be used as 'additional' confirmation that the claim is a duplicate for situations where there may be multiple injuries for the same Date of Injury. When these fields are evaluated and a match is found then a duplicate error message will be returned on Element Number 0002 Maintenance Type Code with Element Error Number 057-Duplicate Transmission/Transaction. If the duplicate is not identified the claim will be processed.

Limitations: The limitation of changing one match data element does not apply to these 'Additional' match data elements. See Match Data Rules in Section 4.

The suggested optional data element names are listed below. Place an "A" (Additional) in the appropriate column in order to identify the additional match data. Jurisdictions should not use the "additional" match data elements when processing an 02 change transaction because the 02 could be filed to change one or more of these elements.

			New	Existing	laims AU)	Legacy Claims (MTC UR Update Report) for Existing Claims
Injury	0035	Nature of Injury	А	Α		NA
	0037	Cause of Injury	А	Α		NA

For existing claims, only one Match Data Element can be changed on the same MTC 02 Change transaction, unless noted otherwise on the Category Legend. Error message 117- Match data value not consistent with value previously reported will be returned resulting in a TR-Transaction Rejected acknowledgment.

GROUPING	DN	DATA ELEMENT NAME	New Claims	Existing Claims	Acquired Claims (MTC AQ/AU)	Legacy Claims (MTC UR Update Report) for Existing Claims
Claim	0004	Jurisdiction Code				
	0005	Jurisdiction Claim Number		Р		P
	0015	Claim Administrator Claim Number	S	S		
Claimant		Employee ID				
		§ Employee SSN – Preferred (DN0042) (1)	P	S		P
-		§ Employee Green Card (DN0153)				
		§ Employee Employment Visa (DN0152)				
		§ Employee ID Assigned by Jurisdiction (DN0154) (2)	P	S		
-		§ Employee Passport Number (DN0156)				
	0206	Employee Security ID				
_	0031	Date of Injury	P	S	Р	P
	0043	Employee Last Name	P	S	Р	P
	0044	Employee First Name	P	S	Р	P
	0052	Employee Date of Birth	P	S		
Claim	0187	Claim Administrator FEIN				
Administrator	0014	Claim Administrator Postal Code				
Employer	0016	Employer FEIN				
	0329	Employer UI Number				
-	0230	Employer ID Assigned by Jurisdiction				
Insurer	0006	Insurer FEIN	P	S		S
Transaction	0295	Maintenance Type Correction Code				
	0296	Maintenance Type Correction Code Date				
	0002	Maintenance Type Code		Р	P	P
	0003	Maintenance Type Code Date		Р	P	P

Note: Transaction Grouping' is not applicable to the MTC 02 Change transaction.

The limitation of changing one match data element does not apply to or consider the 'Additional' match data elements.

			New	Existing	Acquired Claims (MTC AQ/AU)	Legacy Claims (MTC UR Update Report) for Existing Claims
Injury	0035	Nature of Injury	А	А		NA
	0037	Cause of Injury	Α	А		NA

Category Legend as indicated by 'Applicable = Y' allows: Employee First Name (DN0043) and Employee Last Name (DN0044) to both change on the FROI 02 Change.

Annlicahla? (V/N)

Multiple element changes Category legend:

		Applicable? (1/14)
Category	Conditions	
1	Employee First Name (DN0043) and Employee Last Name (DN0044)	Y
2	Insurer FEIN (DN0006) and Claim Administrator FEIN (DN0187)	N
3	Claim Administrator Postal Code (DN0014) and Claim Administrator FEIN (DN0187)	Ν
4	Employer FEIN (DN0016), Insurer FEIN (DN0006), and Claim Administrator FEIN (DN0187)	Ν
5	Employer FEIN (DN0016), Insurer FEIN (DN0006)	Ν
7	7 or greater - jurisdiction must define custom allowable combinations	Ν

Where "P" exists in the Population Restrictions Indicator column of the *DN-Error Message* table, there will be a corresponding entry in the Populations Restrictions table.

Each Population Restriction contains: > The DN # and Name;

Report or MTC	DN	Data Element Name	Population Restriction	Error Message Number	Error Message Text	Element Error Text (DN0291)
•		V	v		v	•
FROI &	0003	Maintenance Type Code Date	Must be greater than or equal to Trading Partners EDI	111	Must be valid content	Must be greater than or equal to EDI Imp
SROI			Implementation Date (20190101)			Date
FROI &	0003	aintenance Type Code Date	Only one match data value can be changed in one	117	Match data value not consistent with	Only 1 match data DN can change per
SROI			transaction. See Match Data Table.		value previously reported	transaction
FROI &	0004	、risdiction Code	Value must be "IN"	111	Must be valid content	Value must be equal to "IN"
SROI						
FROI &	0005	risdiction Claim Number	Only one match data value can be changed in one	117	Match data value not consistent with	Only 1 match data DN can change per
SROI			transaction. See Match Data Table.		value previously reported	transaction
FROI &	0006	Insurer FEIN	Only one match data value can be changed in one	117	Match data value not consistent with	Only 1 match data DN can change per
SROI	V		transaction. See Match Data Table.		value previously reported	transaction

Each Population Restriction contains:

Population Restriction, Element Error Number, Error Message Text and the Element Error Text

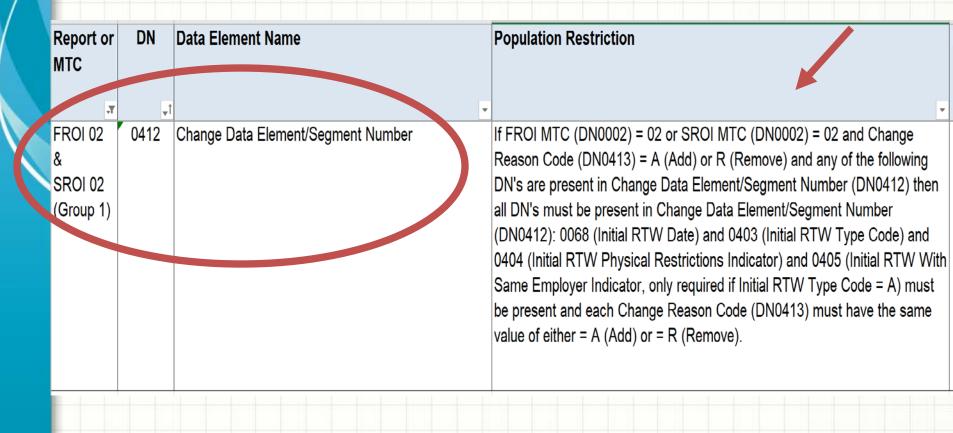
Report or MTC	DN _T T	Data Element Name	Population Restriction	Error Message Number	Error Message Text	Element Error Text (DN0291)
FROI &	0003	Maintenance Type Code Date	Must be greater than or equal to Trading Partners EDI	111	Must be valid content	Must be greater than or equal to EDI Imp
SROI			Implementation Date (20190101)			Date
FROI &	0003	Maintenance Type Code Date	Only one match data value can be changed in one	117	Match data value not consistent with	Only 1 match data DN can change per
SROI			transaction. See Match Data Table.		value previously reported	transaction
FROI &	0004	Jurisdiction Code	Value must be "IN"	111	Must be valid content	Value must be equal to "IN"
SROI						
FROI &	0005	Jurisdiction Claim Number	Only one match data value can be changed in one	117	Match data value not consistent with	Only 1 match data DN can change per
SROI			transaction. See Match Data Table.		value previously reported	transaction
FROI &	0006	Insurer FEIN	Only one match data value can be changed in one	117	Match data value not consistent with	Only 1 match data DN can change per
SROI			transaction. See Match Data Table.		value previously reported	transaction

Let's look at another example for

DN0154 Employee ID Assigned by Jurisdiction

Report or MTC	DN _f t	Data Element Name	Population Restriction	Error Message Number	Error Message Text	Element Error Text (DN0291)	
FRG & SRC	0154	Employee ID Assigned by Jurisdiction	Employee ID Assigned by Jurisdiction (DN0154) If DN0270-Employee ID Type Qualifier is = to A: <u>Non-Legacy Claims 1/1/2019 and forward:</u> Report ITIN. If ITIN is not available then default to Employee ID Assigned by Jurisdiction (DN0154) with Date of Injury (DN0042) and add '1' to the end. Example DOI 6/15/2018 then value should be 061520181. ITIN: An Individual Taxpayer Identification Number (ITIN) is a tax processing number issued by the Internal Revenue Service. It is a nine-digit number that always begins with the number 9 and has a range of 70-88 in the fourth and fifth digit.	111	Must be valid content	See Pop Restriction for format allowed.	

Let's look at another example for DN0154 Employee ID Assigned by Jurisdiction



Sequencing Table

Indiana 's transaction sequence edits are defined on the Sequencing table. If the Apply Seq Edit is = Y, this indicates that the MTC is accepted and the sequencing edit will be applied. Error text indicates why the report was rejected.

FROI and SROI UR (Update Report) example.

E,							
	Apply Seq Edit? Y, N, NA	Incoming Maintenance Type Code	MTC NAME	Error	Suggested Error Text (DN0291) limited to 50 bytes Only red text is used.	Incoming Maintenance Type Code	MINIMUM SEQUENCING REQUIREMENTS
	Ŷ	UR - FROI	Update Report	063	NoLegacyRcvd-MTC URInvalid-sendDiffFROIMTC(F18)	UR	Note: If you Trigger FROI MTC UR and there is no Legacy Claim on file (FROI R1 MTC not properly filed) then the FROI UR is rejected with error 063 with Element Error Text: NoLegacyRcvd-MTC URInvalid- sendDiffFROIMTC(F18). You should then file the appropriate FROI 00, 04, UI or AU.
	Y	UR - SROI	Update Report	063	SROIURcannotFollowFROICheckDateClmAdmKnow(S21)	UR	Notes: SROI UR can follow an accepted FROI UR. SROI UR cannot be reported if any SROI is accepted. SROI UR can follow an accepted FROI 00, 04 or AU if the DN0041 Date Claim Administrator Had Knowledge of Injury < 20190101. If DN0041 Date Claim Administrator Had Knowledge of Injury is not < 20190101 (1/1/19 mandate date) then the SROI UR will be rejected with Error 063 and Element Error Text: SROIURcannotFollowFROICheckDateCImAdmKnow(S21)

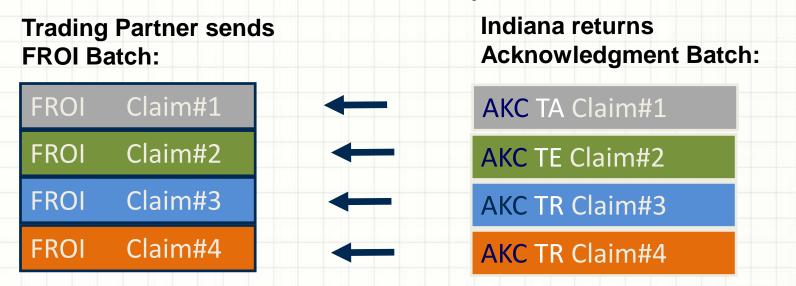
Indiana's Accident Site County/Parish Edit and

County Names

Report or MTC	DN	Data Element Name	Population Restriction	Error Message Number	Error Message Text	Element Error Text (DN0291)
FROI	0118	Accident Site County/Parish	Must be valid per the IN WCB Accident Site County List Edit: If ACCIDENT SITE STATE CODE – DN0123 is present and = 'IN' then Must be valid per the INWCB Accident Site County List. If ACCIDENT SITE STATE CODE – DN0123 is present and not = 'IN' then "Out of state" or "Unknown" must be present.	111	Must be valid content	Not found in the list of IN counties

Indiana Accident Site County Names See Population Restriction Edit:
DN0118 Accident Site County/Parish Error: 111 Must be valid content 💌
Adams
Allen
Bartholomew
Benton
Blackford
Boone
Brown
Carroll

How does Indiana communicate the status of EDI reports?



Indiana returns an EDI Acknowledgment Record (AKC) for each FROI and SROI report received. The AKC communicates the status of the EDI FROI or SROI report. The status can be a TA or TR:

•Status TA: Indicates that the EDI report was accepted
 •Status TR: Indicates that the EDI report was rejected. Review the reason to determine if the same FROI or SROI needs to be adjusted and resent.

What are the Filing Method Options for EDI Submissions?

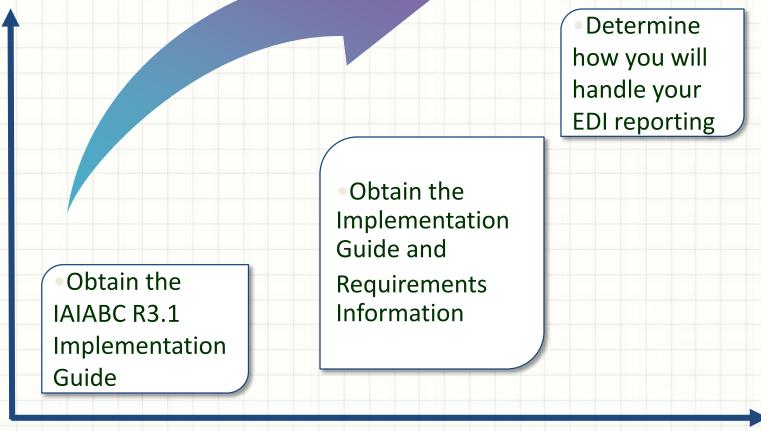


- Direct Reporting (Secure FTP)
 - Trading Partners and IAIABC Members with knowledge of the standards reporting EDI Claims Releases in other states
- EDI Vendor
 - List of vendors that have a variety of services to meet your EDI needs are listed on Indiana's website. Indiana does not endorse, nor recommend any one vendor over another.
- Indiana ISO's Jurisdiction Web Entry
 - This web system is provided free, for low volume Trading Partners, by Indiana's EDI Claims Vendor - ISO

Summary of Steps to Implement EDI Claims Release 3.1 with Indiana

Summary of Steps for Implementation

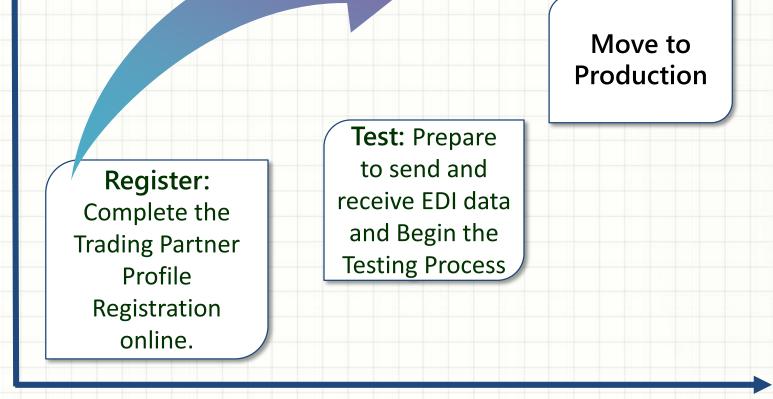
Summary of Steps



Summary of Steps

Summary of Steps for Implementation

summary of Steps



Summary of Steps

How do I get help?

All questions related to the Trading Partner Registration Process and/or General EDI Support, please contact the Indiana EDI Support Team via email at <u>INWCBedi@iso.com.</u>











THANK YOU

FOR ATTENDING THE WORKER'S COMPENSATION BOARD OF INDIANA (IN WCB)

EDI CLAIMS RELEASE 3.1

INFORMATION WEBINAR